

WEALTH OFFICE:

JEFF PITTMAN

EVP, DIRECTOR OF WEALTH MANAGEMENT

1106-E COAST VILLAGE ROAD

MONTECITO. CA 93108

THE ECONOMY AT A GLANCE

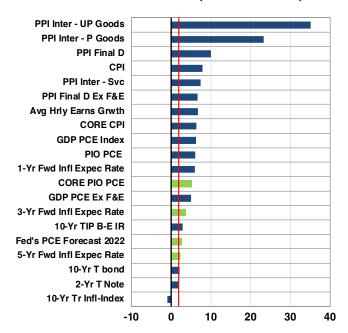
ECONOMIC HIGHLIGHTS

March 28, 2022 Vol. 89, No. 46

INFLATION RUNNING HOT

Pricing pressures are hot and the Fed is taking action. We track 20 inflation measures on a monthly basis. On average, they indicate that prices are rising at a 7.1% rate, slightly below last month's reading of 7.4% due to a modest pullback in producer prices. Drilling down to core inflation -- which we obtain by averaging core CPI, core GDP PCE, market-based PCE ex-food & energy, the five-year forward inflation expectation rate, and the 10-year TIPs breakeven interest rate -- our reading is 4.2%, with the all-important five-year target rate at 2.35%. The Labor Department reported a 7.9% increase in overall inflation in February, driven by 26% higher energy prices, 41% higher used-car prices, 12% higher commodity prices, and 9% higher food prices. The only category that is below recent historical trends is medical care services, which are up 2.4%. According to recent surveys, consumers expect inflation to decline back toward the Fed's target of 2.0% over the next five years. The Fed's forecasts now call for a core inflation reading of 2.7% in 2022. If the central bank is to be proven correct, inflation data will need to start declining soon.

INFLATION MEASURES (% CHANGE Y/Y)

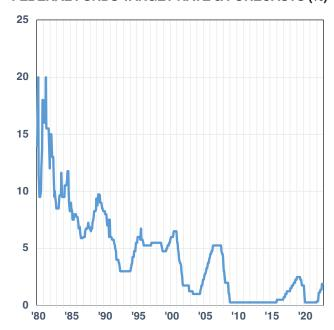


ECONOMIC HIGHLIGHTS (CONTINUED)

SURPRISE! SIX MORE RATE HIKES ON THE WAY

The Federal Reserve held its latest FOMC meeting and, as expected, raised the fed funds rate to 0.25%-0.50%. This is the first increase since the central bank lowered the rate to the rock-bottom level of 0.00%-0.25% early in the pandemic. What was unexpected was that the majority of voting Fed officials now think that the fed funds rate will be increased six more times this year. Prior to the meeting, the Fed's consensus was for four hikes in 2022. At this point, the Fed is targeting a 1.9% federal funds rate at year-end, and another four increases, to 2.8%, in 2023. The aggressive stance is in response to inflation that has been persistent and accelerating rather than transitory. Indeed, the Fed now expects PCE inflation to rise at a 4.3% rate in 2022 -- up from its prior forecast of 2.6%. (The early look at inflation in 2023 calls for PCE pricing pressures of 2.7%, according to the Fed.) The higher short-term interest rates are expected to cool the economy, and the central bank's projections now call for 2022 GDP growth of 2.8%, down from its previous forecast of 4.0%. Our 2022 GDP forecast is 3.1%.

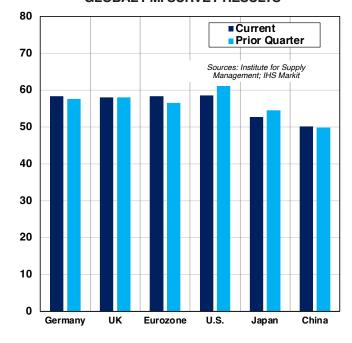
FEDERAL FUNDS TARGET RATE & FORECASTS (%)



MANUFACTURING COOLS IN EUROPE, CHINA

The outlooks of purchasing managers -- and the manufacturing sectors they represent -- have softened in recent months due to supply-chain woes, COVID variants, and now the Russian invasion of Ukraine. Conditions are still expansionary, but not as robust as they were last summer. Consider the Eurozone, which had a PMI reading of 63.1 in July and is now down to 58.4. In manufacturing stalwart Germany, the PMI has fallen to 58.4 from 64.4. And the latest UK reading is 58.0 versus 64.2 last summer. China is only barely expanding; the most recent PMI reading in the world's second-largest economy was 50.2, as COVID cases rise. (Note: any PMI reading above 50 indicates economic expansion.) Meanwhile, the U.S. is holding on, with a PMI of 58.6 in February. Drilling deeper into the U.S. report, the new order index is signaling strength, with a reading of 61.7, but the backlog index has reversed trend and is headed higher at 65.0.

GLOBAL PMI SURVEY RESULTS



ECONOMIC CALENDAR

Previous Week's Releases

			Previous	Argus	Street	
Date	Release	Month	Report	Estimate	Estimate	Actual
28-Mar	Wholesale Inventories	February	0.8%	2.2%	2.0%	NA
29-Mar	Consumer Confidence	March	110.5	108.0	107.8	NA
30-Mar	Real GDP	4Q	7.0%	7.0%	7.1%	NA
	GDP Price Index	4Q	7.1%	7.1%	7.1%	NA
31-Mar	Personal Income	February	0.0%	0.3%	0.5%	NA
	Personal Spending	February	2.1%	1.2%	0.6%	NA
1-Apr	ISM Manufacturing	March	58.6	58.8	58.6	NA
	Construction Spending	February	1.3%	1.2%	1.0%	NA
	Non-farm Payrolls	March	678 K	500 K	450 K	NA
	Average Weekly Hours	March	34.7	34.7	34.7	NA
	Average Hourly Earnings	March	0.0%	0.2%	0.4%	NA
	Unemployment Rate	March	3.8%	3.9%	3.7%	NA

Next Week's Releases

			Previous	Argus	Street	
Date	Release	Month	Report	Estimate	Estimate	Actual
12-Apr	Consumer Price Index	March	0.8%	NA	NA	NA
	CPI ex-Food & Energy	March	0.5%	NA	NA	NA
13-Apr	PPI Final Demand	March	0.8%	NA	NA	NA
	PPI ex-Food & Energy	March	0.2%	NA	NA	NA
14-Apr	Retail Sales	March	0.3%	NA	NA	NA
	Retail Sales; ex-autos	March	0.2%	NA	NA	NA
	Business Inventories	February	1.1%	NA	NA	NA
	Business Inventories	March	1.4%	NA	NA	NA
	U. of Michigan Sentiment	April	59.4	NA	NA	NA
15-Apr	Industrial Production	March	0.5%	NA	NA	NA
	Capacity Utilization	March	77.6%	NA	NA	NA

This information is not meant as a guide to investing, or as a source of specific investment recommendations, and Montecito Bank & Trust make no implied or express recommendations concerning the manner in which any client's accounts should or would be handled, as appropriate investment decisions depend upon the client's investment objectives. The information is general in nature and is not intended to be, and should not be construed as, legal or tax advice. In addition, the information is subject to change and, although based upon information that Montecito Bank & Trust consider reliable, is not guaranteed as to accuracy or completeness. Montecito Bank & Trust make no warranties with regard to the information or results obtained by its use and disclaims any liability arising out of your use of, or reliance on, the information. Argus Research Co. (ARC) is an independent investment research provider whose parent company, Argus Investors' Counsel, Inc. (AIC), is registered with the U.S. Securities and Exchange Commission. Argus Investors' Counsel is a subsidiary of The Argus Research Group, Inc. Neither The Argus Research Group nor any affiliate is a member of the FINRA or the SIPC. Argus Research is not a registered broker dealer and does not have investment banking operations. The Argus trademark, service mark and logo are the intellectual property of The Argus Research Group, Inc. The information contained in this research report is produced and copyrighted by Argus Research Co., and any unauthorized use, duplication, redistribution or disclosure is prohibited by law and can result in prosecution. This report is not an offer to sell or a solicitation of an offer to buy any security. Argus may issue or may have issued other reports that are inconsistent with or may reach different conclusions than those represented in this report, and all opinions are reflective of judgments made on the original date of publication. Argus shall accept no liability for any loss arising from the use of this report, nor shall Argus treat all recipients of this report as customers simply by virtue of their receipt of this material. Investments involve risk and an investor may incur either profits or losses. Past performance should not be taken as an indication or guarantee of future performance. Argus Investors' Counsel (AIC), a portfolio management business based in Stamford, Connecticut, is a customer of Argus Research Co. (ARC), based in New York, Argus Investors' Counsel pays Argus Research Co. for research used in the management of the AIC core equity strategy and model portfolio and UIT products, and has the same access to Argus Research Co. reports as other customers. However, clients and prospective clients should note that Argus Investors' Counsel and Argus Research Co., as units of The Argus Research Group, have certain employees in common, including those with both research and portfolio management responsibilities, and that Argus Research Co. employees participate in the management and marketing of the AIC core equity strategy and UIT and model portfolio products.